

2014 Youth Survey

Compiled Data and Written Report

Compiled by James Collins, KAYAC Survey Subcommittee Chair Last Updated November 2, 2014

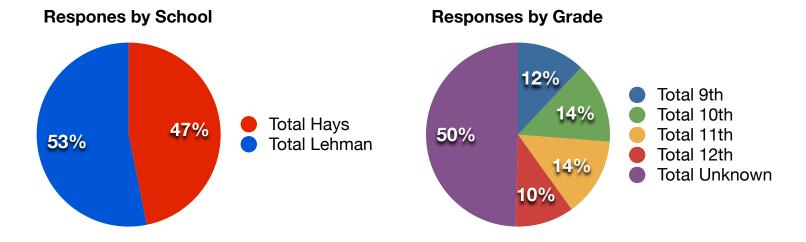
Totals						
Param	Value					
Total Entries	2488					
Total Hays	1165					
Total Lehman	1323					
Total 9th	299					
Total 10th	354					
Total 11th	344					
Total 12th	257					
Total Unknown	1234					

Totals Matrix

Grade / School	Hays	Lehman		
9	141	158		
10	192	162		
11	176	168		
12	111	146		
Unknown	545	689		

Question Breakdown

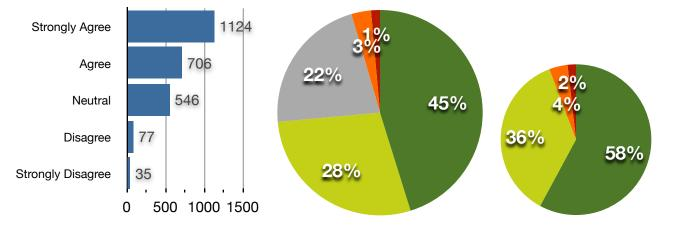
		Strongly Agree	Agree	Neutral	Disagree	Strongly Disagree	TOTAL
col	QUESTION	2	1	0	-1	-2	10
D	More public sports/rec facilities	1124	706	546	77	35	2807
E	More study areas	538	760	958	152	80	1524
F	Enough schools	408	616	792	467	205	555
G	Easy to get around w/o car	239	480	655	688	426	-582
н	I want to use other modes of transport	694	779	758	170	87	1823
I	Enough retail	195	405	745	725	418	-766
J	Need more green space	851	775	705	104	53	2267
Κ	Enough teen jobs	115	384	843	772	374	-906
L	Kyle is Clean	207	824	1044	334	79	746
Μ	Kyle is Crowded	277	527	1082	510	92	387
Ν	Feel safe from crime	267	771	1056	285	109	802
Ρ	Visit Library	146	385	606	674	677	-1351
Q	Need money programs	442	744	1011	168	123	1214
S	Live in Kyle as adult	238	542	865	435	408	-233
Т	Not comfortable reporting to police	167	237	972	725	387	-928
U	Dislike use of e-cigs in school	574	306	855	288	465	236
AA	Understood survey	1218	799	364	40	67	3061
AB	Like living in Kyle	523	766	814	172	213	1214



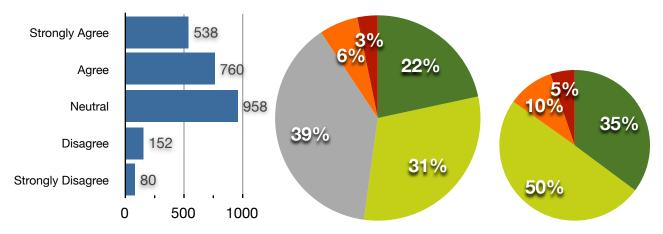
2014 KAYAC Youth Survey Report. Last Updated Nov 2, 2014.

Section 1: Overarching Community Statements

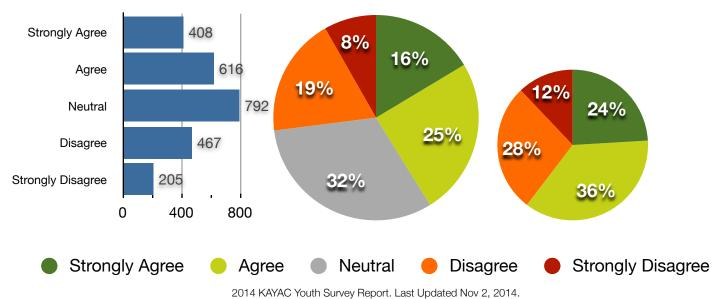
1. Kyle needs more public sports facilities



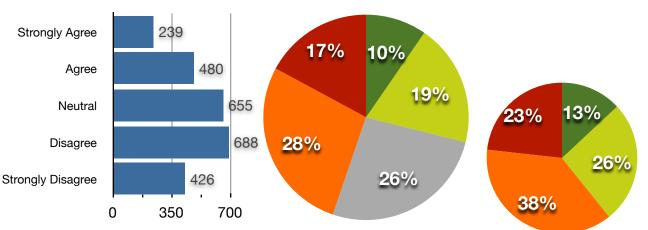
2. Kyle needs more places to study outside of school



3. Kyle has enough schools

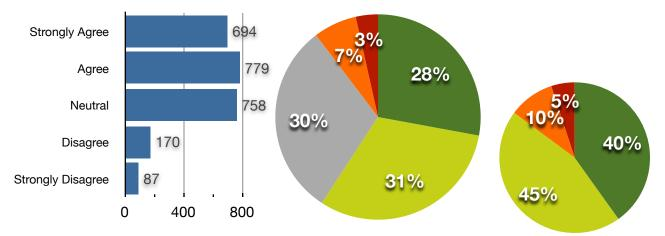


Section 1: Overarching Community Statements (cont.)

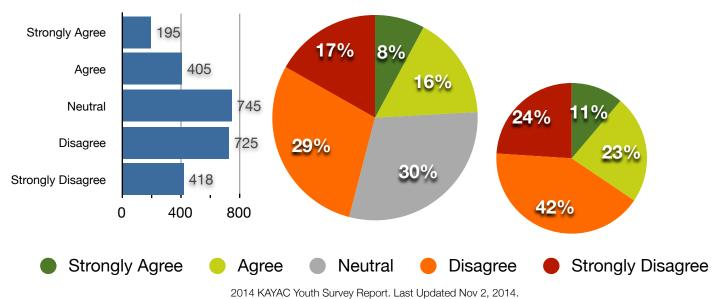


4. Kyle is easy to get around without a car

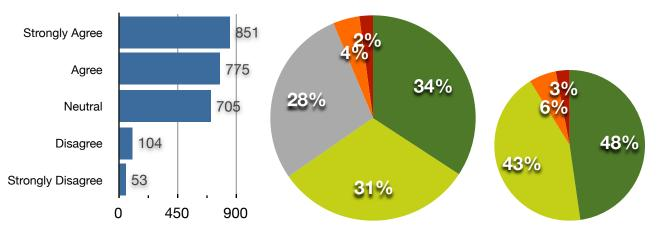
5. I would like to be able to use other modes of transportation



6. There are enough retail stores in Kyle

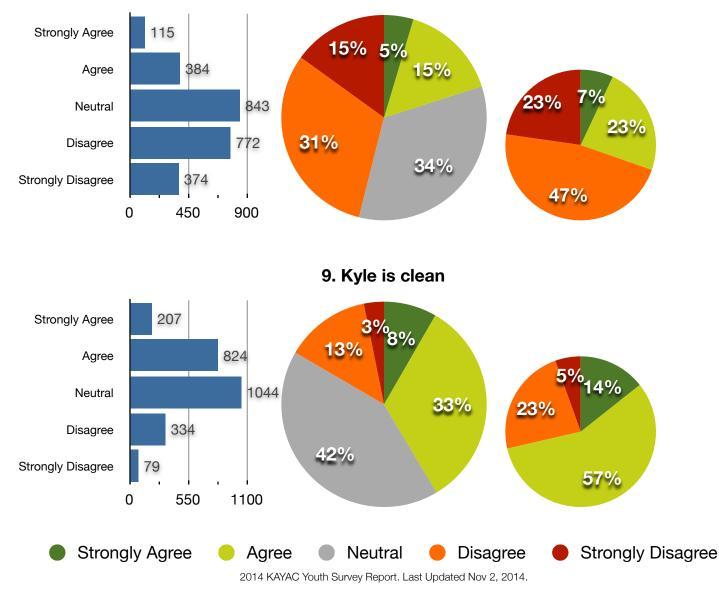


Section 1: Overarching Community Statements (cont.)

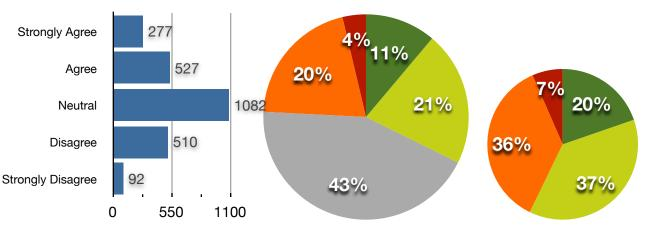


7. Kyle needs more trees or green-space in general

8. Kyle has a lot of jobs available to people my age

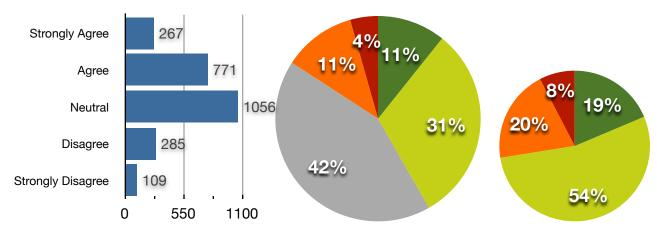


Section 1: Overarching Community Statements (cont.)



10. Kyle is crowded

11. I feel safe from crime in Kyle

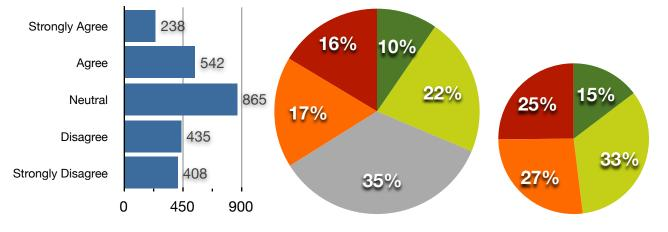






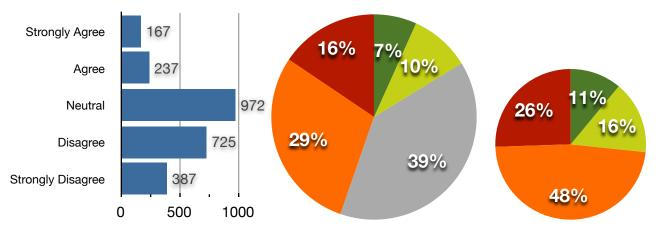
Disagree

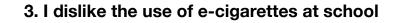
Section 3: Youth-Specific Statements

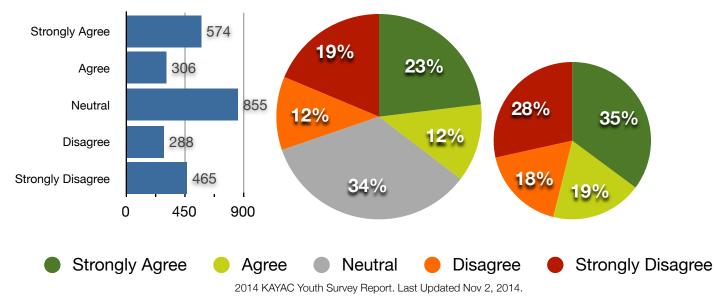


1. I would consider living in Kyle as an adult

2. I am NOT comfortable reporting criminal activity to the police

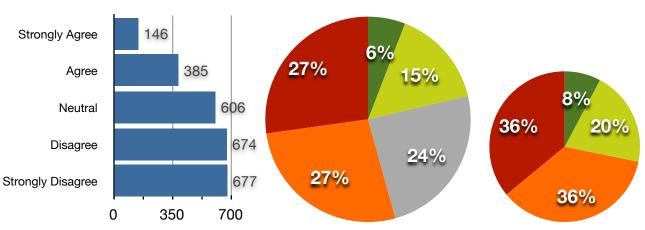




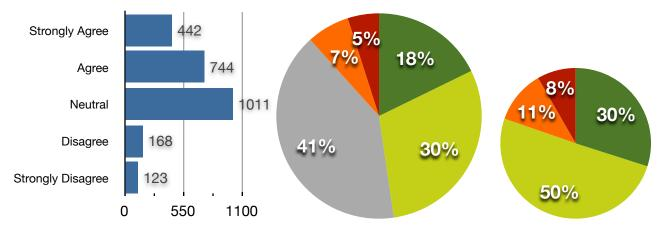


Section 2: Community Programs

1. I visit the library

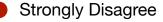


2. Programs to help education youth on money mgmt should be implemented





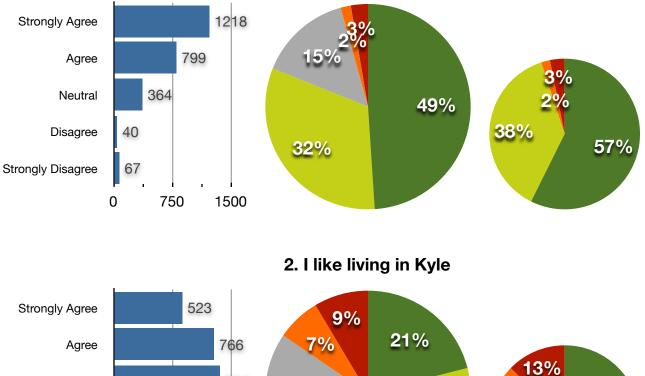
2014 KAYAC Youth Survey Report. Last Updated Nov 2, 2014.

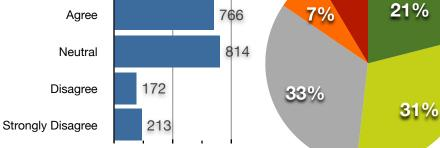


Disagree

Section 4: Overall

1. I understood this survey



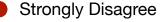


900

0

450





31%

10%

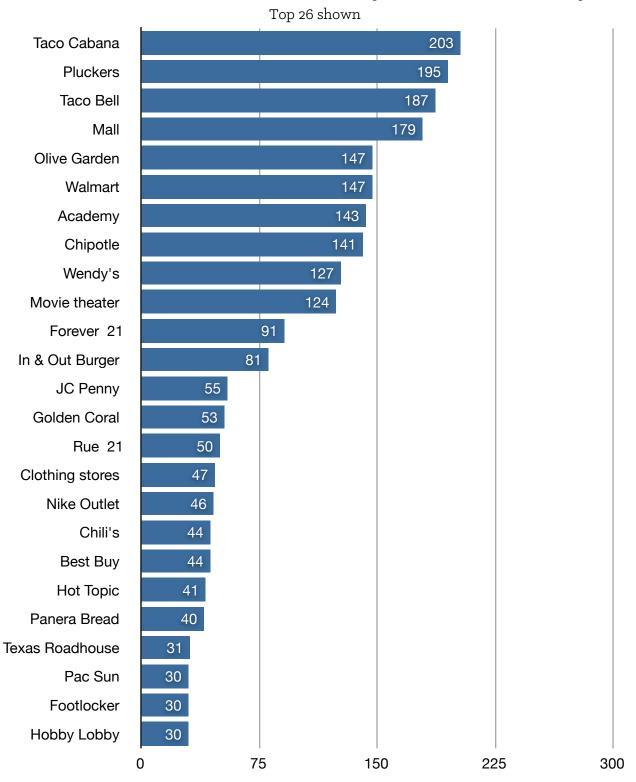
Disagree

46%

[This page intentionally left blank]

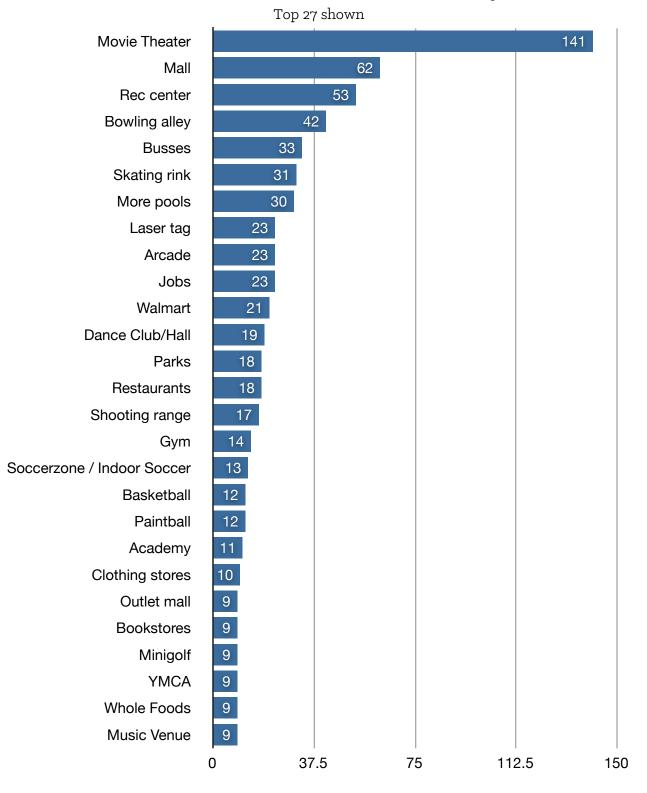
Section 5: Open-Ended Response

"What stores & restaurants would you like to see in Kyle?"

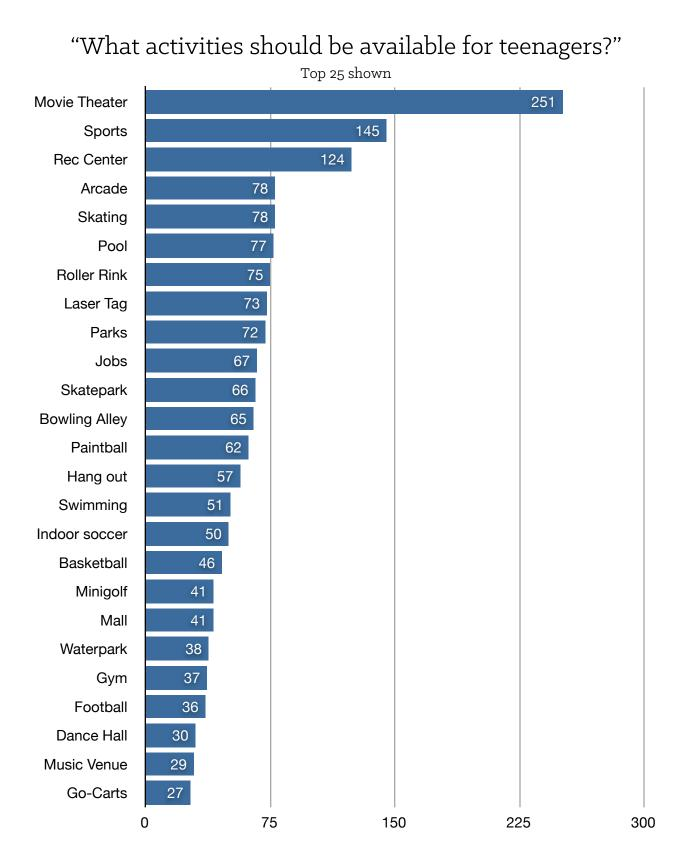


Section 5: Open-Ended Response

"What other business and services does Kyle need?"



Section 5: Open-Ended Response



Section 5: Open-Ended Response

"What youth-directed educational programs would you like in Kyle?"

